

2 in 1 Dolls Tandem Pram Pushchair

Instruction manual



IMPORTANT - RETAIN FOR FUTURE REFERENCE. READ CAREFULLY.

Warning: A child's safety is your responsibility.

1. Contents

1. Contents	01
2. Welcome	01
3. Safety instructions	01
4. Parts list	02
5. Assembly	03-06
6. Care and maintenance 6.1. Cleaning 6.2. Maintenance	07

2 .Welcome

Thank you for purchasing the Puggle 2 in 1 Dolls Tandem Pram Pushchair.

Please read the instructions and warnings carefully before use to ensure safe and satisfactory operation of your Puggle 2 in 1 Dolls Tandem Pram Pushchair.

If you have a query with this product or require replacement parts, please contact Online4baby online at online4baby.com/contact-us.

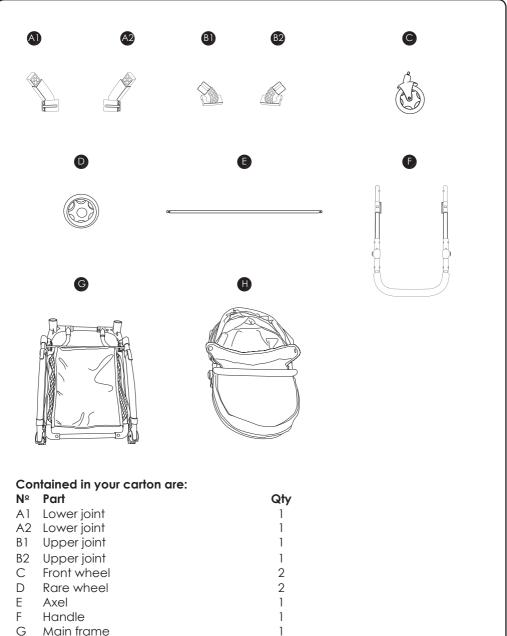
3. Safety Instructions

IMPORTANT! PLEASE READ THE FOLLOWING INSTRUCTIONS CAREFULLY BEFORE USING THE PRODUCT.

- **WARNING!** Not suitable for children under 36 months. Strangulation hazard due to long cord and choking hazard due to small parts.
- WARNING! Please remove all packaging attachments before giving this toy to a child.
- WARNING! Assembly should be carried out by an adult to prevent the item collapsing in use.
- WARNING! This item is a toy and not suitable for carrying a baby, child or pet.
- WARNING! Adults should check the item regularly to prevent collapse during play.
- Keep these details for further reference.
- Specifications, colours and contents may vary from illustration. MADE IN CHINA
- Do not use parts or accessories which are not approved by the manufacturer.
- Do not allow your child to climb onto the product.



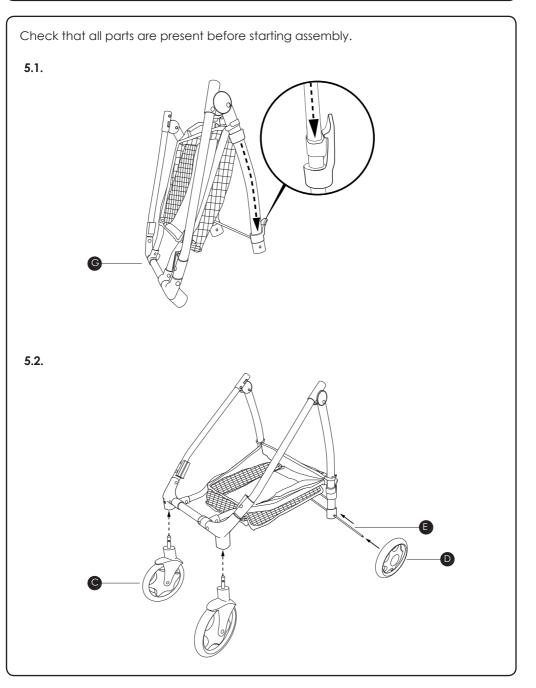
4. Parts List

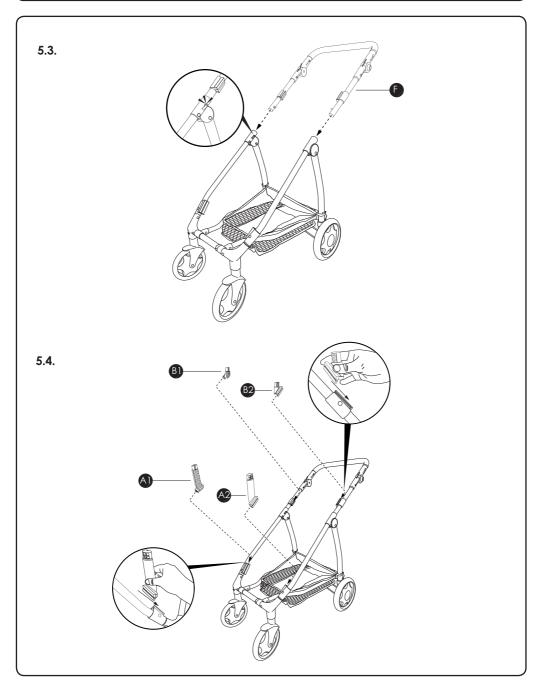


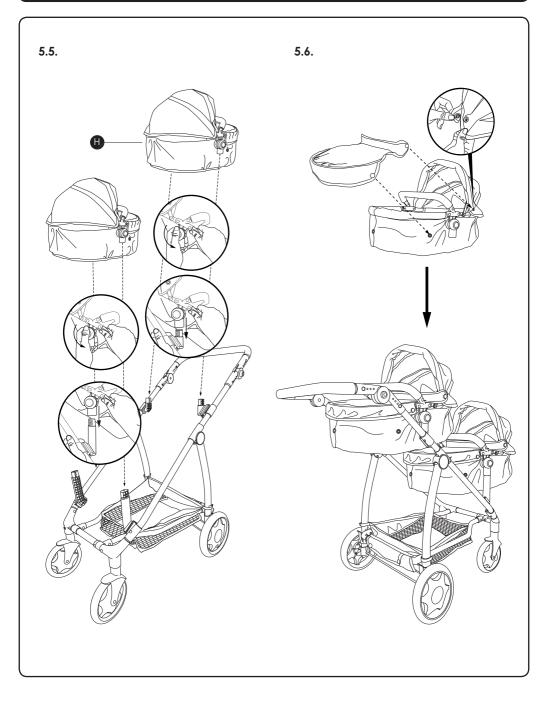
- G Main frame
- Н Basket

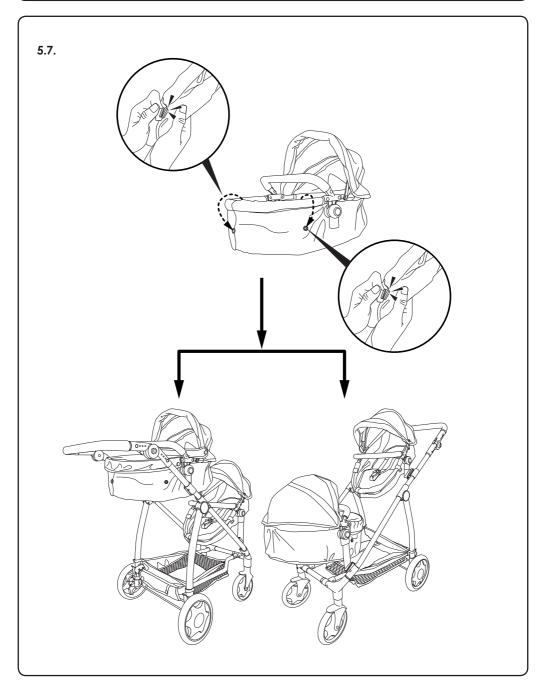
1

*Toys may vary slightly from illustration









6.1. CLEANING

- Please wipe clean using a damp cloth with mild detergent if necessary.
- Ensure product is fully dry before use or storage.
- Never clean any part of the product with abrasive, ammonia based, bleach based or spirit type cleaners.

6.2. MAINTENANCE

- All assembly fittings are to be tightened properly.
- Inspect regularly and re-tighten as necessary.
- Store product in a dry location away from any heat sources, and not in the sun.
- Do not use accessories or replacement parts other than those approved by the manufacturer.
- Do not use this product if any part is broken, torn or missing and use only replacement parts provided by the manufacturer.



If you have any questions or concerns regarding this product, do not hesitate to contact our expert team online via online4baby.com/contact-us

> Feeling social? 💿 手 online4baby.com

Imported by Online4baby Ltd, Meadowbank, Tweedale Way, Oldham, OL9 8EH, UK